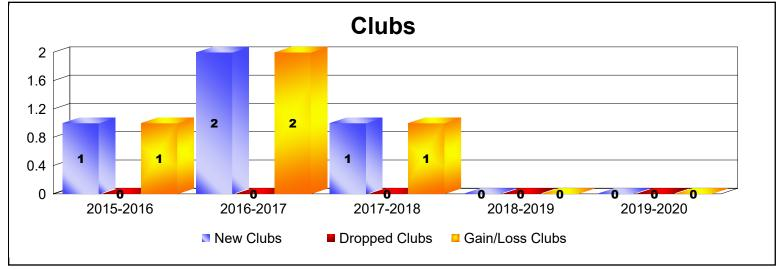
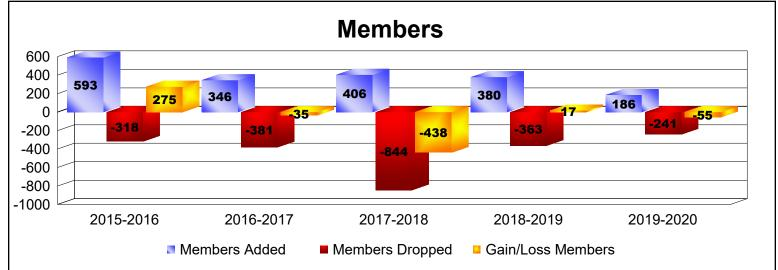
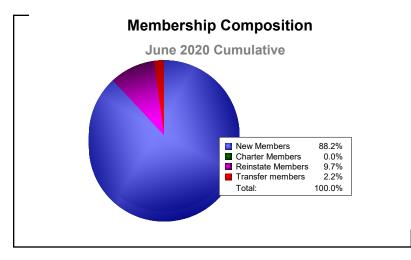
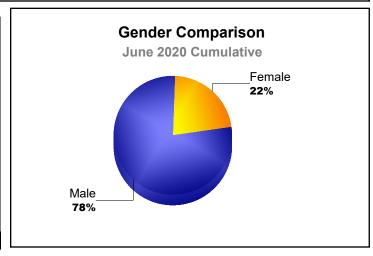
District 300B1 As of June 2020 Cumulative

Year	New Clubs	Dropped Clubs	Gain/ Loss Clubs	New Members	Charter Members	Reinstate Members	Transfer Members	Total Member Added	Total Members Dropped	Gain/ Loss Members
2015-2016	1	0	1	507	47	37	2	593	-318	275
2016-2017	2	0	2	254	76	15	1	346	-381	-35
2017-2018	1	0	1	298	49	49	10	406	-844	-438
2018-2019	0	0	0	341	1	34	4	380	-363	17
2019-2020	0	0	0	164	0	18	4	186	-241	-55
Average	1	0	1	313	35	31	4	382	-429	-47









MBR0065 Page 1 of 1 7/7/2020 3:42:50AM